

ATTIC FLOOR PLAN
Scale: 1:50

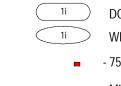
DESCRIPTION T 11/04/2023 Issued for Tender

DO NOT SCALE | USE FIGURED DIMENSIONS ONLY | NOTIFY THE ARCHITECTS OF ANY DISCREPENCIES ON THE DRAWING PRIOR TO WORK PROCEEDING | THIS DRAWING IS COPYRIGHT OF MCCAULEY DAYE O'CONNELL ARCHITECTS

*PLEASE REFER TO SITE PLAN FOR GROUND FLOOR LEVELS AND NORTH POINT LOCATION *LEVELS ON THIS SHEET TAKEN FROM TEMPORARY BENCHMARK AT 0.0

DIMENSIONS IN <u>BLACK</u> RELATE TO WALL FINISH TO WALL FINISH DIMENSION

DIMENSIONS IN RED RELATE TO BLOCK/STUD TO BLOCK/STUD DIMENSION FOR DETAILS OF ALL BATHROOMS/KITCHENS, REFER TO DSQ DESIGN AND SPECIFICATION




1i DOOR TAG WINDOW TAG


- 75 X 50 POLYTHENE SLEEVED CAVITY BARRIER

- MINERAL WOOL FIRESTOP • RAINWATER DOWNPIPE

 POP-UP THROUGH SLAB FOR SERVICES.
 REFER TO M&E SPECIFICATION FOR SIZE RADON VENTING SYSTEM

NORTH POINT ONLY FOR REFERENCE WITH PLAN DRAWINGS APPROVED BY Lei Tream





ADAMSTOWN STATION & BOULEVARD LTD

ADAMSTOWN BOULEVARD PHASE 1 TERRACE TYPE - T5F - ATTIC FLOOR PLAN

Sheet No.: 1238-MDO-T5F-03-DR-A-22004

MC CAULEY DAYE O'CONNELL
A R C H I T E C T S

11 Merrion Square, Dublin 2, Ireland Telephone: +353 (0)1 400 4171 Scale as: <u>1 : 50 @ A1</u> Current Rev.: ____T Project No.: ___1238 __ info@mdo.ie | www.mdo.ie

C:\Users\aryan\Documents\1238-MDO-T5F-XX-M3-A-00001_MDO-Aryan.rvt

NOTE: FOR DETAILS OF ALL BATHROOMS AND KITCHENS, REFER TO DSQ DESIGN LAYOUTS, DE-TAILS AND SPECIFICATIONS FOR DETAILS OF ALL STAIRS AND BALUSTRADES, REFER TO DSQ DESIGN LAYOUTS, DE-

TAILS AND SPECIFICATIONS

SKIRTING BOARDS TO BE PROVIDED THROUGHOUT THE PROJECT, UNLESS IDENTIFIED ALTERNATIVELY. FOR DETAILS REFER TO QI ADVANCED OUTLINE SPECIFICATION

SERVICES PENETRATIONS AND ROUTES ARE NOT TO COMPROMISE THE FIRE OR ACOUS-TIC RATING OF WALLS OR FLOORS

STATION ROAD

TENDER