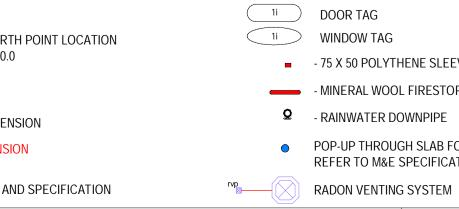


1 GROUND FLOOR PLAN Scale: 1:50


A1

REV	DATE	DESCRIPTION BY	NOTE:
Т	11/04/2023	Issued for Tender LS	
			*PLEASE REFER TO SITE PLAN FOR GROUND FLOOR LEVELS AND NORTI *LEVELS ON THIS SHEET TAKEN FROM TEMPORARY BENCHMARK AT 0.0
			- Spot Levels
			DIMENSIONS IN <u>BLACK</u> RELATE TO WALL FINISH TO WALL FINISH DIMEN
			DIMENSIONS IN RED RELATE TO BLOCK/STUD TO BLOCK/STUD DIMENSION
DO NOT	SCALE USE FIGURED	DIMENSIONS ONLY NOTIFY THE ARCHITECTS OF ANY DISCREPENCIES ON THE DRAWING PRIOR TO WORK PROCEEDING THIS DRAWING IS COPYRIGHT OF MCCAULEY DAYE O'CONNELL ARCHITECTS	FOR DETAILS OF ALL BATHROOMS/KITCHENS, REFER TO DSQ DESIGN AN



- 75 X 50 POLYTHENE SLEEVED CAVITY BARRIER - MINERAL WOOL FIRESTOP - RAINWATER DOWNPIPE POP-UP THROUGH SLAB FOR SERVICES.
 REFER TO M&E SPECIFICATION FOR SIZE

.

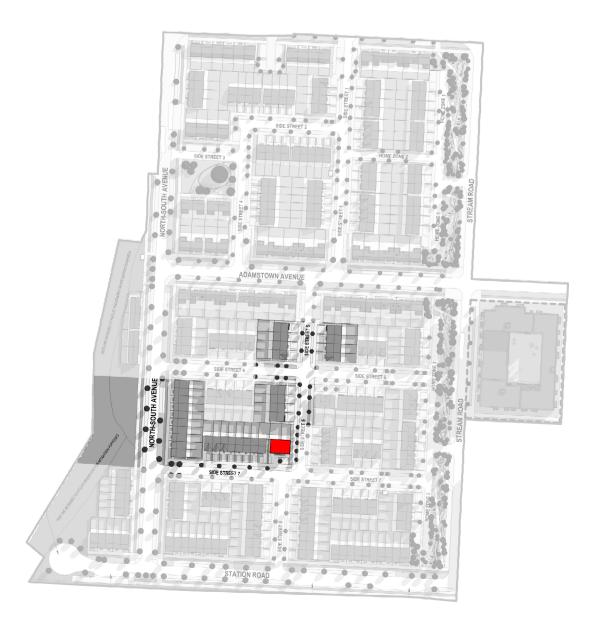


NOTE:

FOR DETAILS OF ALL BATHROOMS AND KITCHENS, REFER TO DSQ DESIGN LAYOUTS, DE-TAILS AND SPECIFICATIONS

FOR DETAILS OF ALL STAIRS AND BALUSTRADES, REFER TO DSQ DESIGN LAYOUTS, DE-TAILS AND SPECIFICATIONS

SKIRTING BOARDS TO BE PROVIDED THROUGHOUT THE PROJECT, UNLESS IDENTIFIED ALTERNATIVELY. FOR DETAILS REFER TO QI ADVANCED OUTLINE SPECIFICATION SERVICES PENETRATIONS AND ROUTES ARE NOT TO COMPROMISE THE FIRE OR ACOUS-TIC RATING OF WALLS OR FLOORS



TENDER

Client:	ADAMSTOWN STATION & BOULEVARD LTD	
Project:	ADAMSTOWN BOULEVARD PHASE 1	
, Title:	TERRACE TYPE - T5F - GROUND FLOOR PLAN	

Sheet No.: 1238-MDO-T5F-00-DR-A-22001

 Scale as:
 1:50@A1
 Current Rev.:
 T
 Project No.:
 1238

MC CAULEY DAYE O'CONNELL A R C H I T E C T S

11 Merrion Square, Dublin 2, Ireland Telephone: +353 (0)1 400 4171 _ info@mdo.ie | www.mdo.ie

C:\Users\aryan\Documents\1238-MDO-T5F-XX-M3-A-00001_MDO-Aryan.rvt