

NOTE:

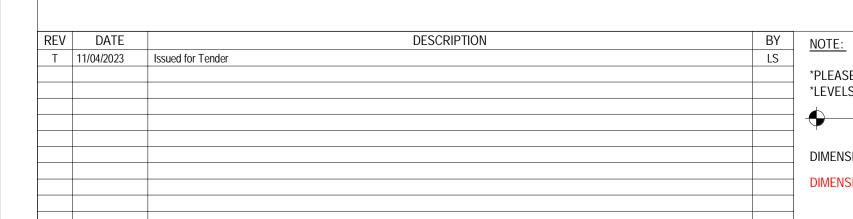
FOR DETAILS OF ALL BATHROOMS AND KITCHENS, REFER TO DSQ DESIGN LAYOUTS, DE-TAILS AND SPECIFICATIONS

FOR DETAILS OF ALL STAIRS AND BALUSTRADES, REFER TO DSQ DESIGN LAYOUTS, DE-TAILS AND SPECIFICATIONS

SKIRTING BOARDS TO BE PROVIDED THROUGHOUT THE PROJECT, UNLESS IDENTIFIED ALTERNATIVELY. FOR DETAILS REFER TO QI ADVANCED OUTLINE SPECIFICATION

SERVICES PENETRATIONS AND ROUTES ARE NOT TO COMPROMISE THE FIRE OR ACOUS-TIC RATING OF WALLS OR FLOORS

STATION ROAD



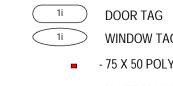
DO NOT SCALE | USE FIGURED DIMENSIONS ONLY | NOTIFY THE ARCHITECTS OF ANY DISCREPENCIES ON THE DRAWING PRIOR TO WORK PROCEEDING | THIS DRAWING IS COPYRIGHT OF MCCAULEY DAYE O'CONNELL ARCHITECTS

*PLEASE REFER TO SITE PLAN FOR GROUND FLOOR LEVELS AND NORTH POINT LOCATION *LEVELS ON THIS SHEET TAKEN FROM TEMPORARY BENCHMARK AT 0.0

FOR DETAILS OF ALL BATHROOMS/KITCHENS, REFER TO DSQ DESIGN AND SPECIFICATION

Spot Levels

DIMENSIONS IN <u>BLACK</u> RELATE TO WALL FINISH TO WALL FINISH DIMENSION DIMENSIONS IN <u>RED</u> RELATE TO BLOCK/STUD TO BLOCK/STUD DIMENSION

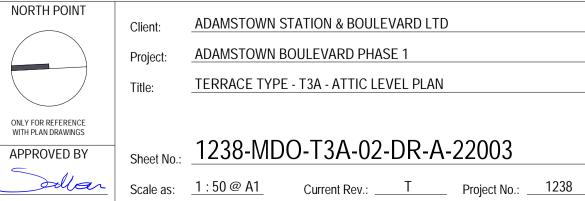


WINDOW TAG

- 75 X 50 POLYTHENE SLEEVED CAVITY BARRIER

- MINERAL WOOL FIRESTOP • RAINWATER DOWNPIPE

 POP-UP THROUGH SLAB FOR SERVICES.
 REFER TO M&E SPECIFICATION FOR SIZE RADON VENTING SYSTEM



TENDER

ADAMSTOWN STATION & BOULEVARD LTD

ADAMSTOWN BOULEVARD PHASE 1 TERRACE TYPE - T3A - ATTIC LEVEL PLAN

Sheet No.: 1238-MDO-T3A-02-DR-A-22003

MC CAULEY DAYE O'CONNELL
A R C H I T E C T S 11 Merrion Square, Dublin 2, Ireland

C:\Users\jmcgrath\Documents\1238-MDO-T3A-XX-M3-A-00001_jmcgrathJEJZD.rvt

Telephone: +353 (0)1 400 4171

info@mdo.ie | www.mdo.ie